

every child is capable of greatness





Getting *Started*


This Getting Started Guide provides contextual information as you review the sample Wit & Wisdom[®] lesson. Follow along as we explore the contents of the lesson and learn how students gain content knowledge and develop skills in reading texts, writing, speaking, and listening.

More Meaningful Language Arts Instruction

Wit & Wisdom is a knowledge-building K-8 curriculum that has transformed English language arts (ELA) instruction in classrooms across the nation. Great Minds[®] believes that classrooms are places where students and teachers encounter wit, wisdom, wonder, rigor, and knowledge, and that literature, history, art, and science all have a place in ELA instruction. Wit & Wisdom helps students build rich layers of knowledge. Our learning design inspires teachers and students to experience complex texts and ideas on a deeper level by fostering the questioning spirit that will shape the next generation of great writers, thinkers, and leaders.

Understanding Wit & Wisdom

The Wit & Wisdom Implementation Guide helps educators bring the curriculum into their classrooms. The guide provides a detailed map of the resources built into the curriculum and offers advice on how to prepare to teach each module. We'll highlight some of the information covered in the Implementation Guide to help you explore Wit & Wisdom Grade K Module 4.



Great Minds[®] believes that classrooms are places where students and teachers encounter wit, wisdom, wonder, rigor, and knowledge, and that literature, history, art, and science all have a place in ELA instruction.

Guidance Built into *Every Lesson*

Our teacher-writers crafted Wit & Wisdom to provide students with a knowledge-building learning experience while giving teachers support in every module to facilitate the learning. Examples of supports include the following:

- Getting Started videos for teachers
- The Teacher Resource Pack
- Preparation Protocols
- Scaffold, extension, and differentiation notes

Building Knowledge Through Complex Texts

Wit & Wisdom teacher-writers identified texts and topics that will build students' knowledge of key topics in history/social studies, science, literature, and the arts. These topics and associated texts increase in complexity across the year and vertically across grade bands. Students build knowledge across diverse disciplines throughout each of the modules in Grade K.

Grade K Module Topics and Texts





Module 1: The Five Senses

What students learn in one lesson, an arc of lessons, a module, and a grade level prepares them for the next lesson, arc of lessons, module, and grade level. Each experience builds on the previous one, so students establish strong background knowledge.

- Point-of-use Teacher Notes
- Multilingual Glossaries
- Curriculum Overview for Families
- Teacher Edition appendices resources



Once Upon a Farm



Module 3: America, Then and Now



Module 4: The Continents

A Map to the *Learning*

Wit & Wisdom modules are organized around a compelling topic, an **Essential Question**, a curated set of texts, and a series of **Focusing Questions** that build students' knowledge and skills and prepare students for the module's culminating assessment—the End-of-Module (EOM) Task. Modules are written in a careful horizontal progression, each one building on the previous one through routines, content knowledge, skills, developmental appropriateness, and rigor. Each module is designed to support educators with the introductory Module Overview, which reviews the module's focus, organization, and elements.

For a snapshot of Grade K Module 4: *The Continents*, head to the **Module Overview**. The overview sums up the student learning goals, provides insights on previous knowledge students will use in this module, shows where in the curriculum students will use this module's learning to build new layers of understanding and complex knowledge, lists the core texts and topics students will examine, and finally lists the standards this module will address.

Diving into a Lesson

Grade K Module 4: The Continents, Lesson 2

The module we've selected builds students' knowledge of the world around them by taking them on an exploration of the seven continents through informational and literary texts. In your sampler, you will find a copy of *Asia* by Rebecca Hirsch. This text provides an opportunity for students to build an understanding of how the various text features in books support readers and help convey important details. This lesson shows how *Wit & Wisdom's* rigorous grade-level tasks allow all students to productively engage with complex texts that offer a range of information.

O Search

Achieving the *Standards*

Wit & Wisdom integrates practice with the reading, writing, speaking and listening, and language skills students need in Kindergarten through Grade 8 to prepare for the demands of future study and ultimately for college and their careers. All reading, writing, speaking and listening, and language standards appear as Focus Standards in one or more modules, where they are explicitly taught, repeatedly practiced, and formally assessed. You can see a full list of the Focus Standards and Continuing Standards under **Standards** in the **Module Overview**.

Art in *Context*

We recognize that visual art is a universal and essential form of expression and communication, accessible to all learners. Each *Wit & Wisdom* module provides multiple opportunities for students to engage with significant works of art, such as paintings, drawings, prints, sculptures, architecture, and photographs. *Wit & Wisdom* teacher-writers chose each work to inspire students to grapple with broader concepts related to each module's knowledge story. In Module 4, students transfer habits of mind from the analysis of books to the analysis of art by considering what is happening in Olaus Magnus' *Carta Marina*.

You're on your own. And you know what you know	v. And YOU are the one who'll decide
Have you ever looked at the globe and thought abov you climb high peaks in North America or in Asia? W beauty of the frescos on the ceiling of the Sistine Ch In this module, students study a group of texts unite	ould you learn to tango in Argentin
To build a deep well of world knowledge, students a considering the texts Jurope and Asia, and the intern next set of lessons, students consider another aspec around which cultures develop. Students learn abou contrasting continents: Arica and Antarctica, and th often develops into a passion for travel, and in the elements of a story can held them imagine being in	Grade 0 (K) Module Continents (Teache
People's Ears prompts students to explore how spec to the sights and sounds of African animals. Student Australia and South America, and about aspects of S another fictional folktale: Moon Rope, featuring Peru	II 🛛 💬
of lessons, students lay groundwork for synthesizin introducing North America. Throughout the module, information on the continents and reinforces how re maps. Art studies (Earth from Space, Carta Marino) L visual perspectives on the continents.	Module Overview
In addition to content knowledge, the continent stu- information about the continents from World Adlas t of information about the same topic. While students	🖻 Module Summ

Module Summary

mation about the same topic. While students inst, they consider the transferable knowledg denes about appects of each continent, study effectives and organizing evidence, and making de of the continents and develop an apprece assroom. Set culminates with the End-of Module [EOM and opinions they have formed while study

E Texts

Module Learning Goals


Andule in Context

ting?-- and create a travel brochure a

d things to do which make their favorite

ormative and opinion writing

Lesson 2 QUESTION: LESSONS 1-8 ONTENT EDAMING OUESTION, LES CRAFT QUESTION: LESSON 2 D Search E Lesson 2 Overview MATERIALS E Welcome/Launch Learn - Identify Text Features Lesson 2: At a Glance Agenda E Learn - Identify the Main Topic and Welcome (10 min.) Practice Fluer **Key Details** E Learn - Examine Opinion Writing E Land/Wrap



Carta Marina, Olaus Magnus

Text-Dependent Questions

In all grades of *Wit & Wisdom*, students learn how to read, access, and analyze complex texts by working through a sequence of five Content Stages: Wonder, Organize, Reveal, Distill, and Know.

Each lesson begins and ends with a Content Framing Question that provides an overarching learning purpose for the text-dependent tasks and **text-dependent questions (TDQs)** in the lesson. The Content Framing Questions align with the Content Stages for close reading and follow a repeating structure. Framing each lesson with familiar questions helps students build the habits of mind they need to become independent close readers. The discussions, text-dependent tasks, and TDQs in each Content Stage serve a distinct purpose, illuminating key close-reading approaches.



WONDER: Students generate their own observations and questions, forming an initial impression of the text.



ORGANIZE: This stage ensures literal comprehension of the text's characters, events, and setting and the historical facts upon which it is based.

R

REVEAL: Readers focus intently on different and unique aspects of the text, such as language choice, literary devices, or structure and analyze how each element affects meaning.

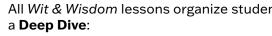


DISTILL: Students express the central ideas or themes of the text and determine how key aspects of the text support these ideas and themes.

K

KNOW: Students articulate how a text builds their knowledge, and they expand their knowledge by connecting the text to other texts and topics of study.

In Lesson 2, the Content Framing Question asks what is happening in Asia?





Grade K Module 4 Lesson 2

Lesson Section	Time	Description
Welcome	10 min.	Students eng learning. Stud shared unders the Essential Reading "The
Launch	3 min.	The teacher ir What is happe question "Wh grasp of the le build their kno book, Asia.
Learn	55 min.	Through varie students as th Students use pieces of info text, and use
Land	6 min.	The teacher f learning goals Organize: Wh Students ans lesson texts.
Wrap	1 min.	The teacher d routine.
Deep Dive	15 min.	By using exar the vocabular understandin them to their The Deep Div and Land. The and provide p

Total Lesson Time = 90 min.

All Wit & Wisdom lessons organize student learning in the same five sections followed by

n

gage in an activity that prepares them for the lesson's dents build fluency and vocabulary while building a rstanding for the purposes for learning—Echo Reading Question, reviewing key vocabulary words, and Choral Seven Continents Song."

ntroduces the lesson's **Content Framing Question**: ening in *Asia?*, by laying the groundwork with the here is the continent of Asia?" Students get a better earning goals as the teacher explains how students will owledge about the continent by digging deeper into the

ied instructional routines and tasks, teachers support they engage in productive struggle with their peers. e **Text Features** to help them understand important ormation, identify the main topic and key details of the e sentence frames to examine opinions in writing.

facilitates student reflections on how they met ls and answered the **Content Framing Question**: nat is happening in Asia?

swer this question by using evidence from the

directs students to continue the class home-reading

mples from the core text, students accomplish ry learning goal of demonstrating their ng of frequently occurring adjectives by relating r opposites.

ve is divided into three sections: Launch, Learn, lese sections align with the core lesson structure predictability for teaching and learning.

- Volume of *Reading*

In addition to core and supplementary texts, the curriculum includes a list of Volume of Reading texts. These are literary and informational texts that teachers can use for additional classroom instruction and that students can select for independent reading. *Wit & Wisdom* Volume of Reading texts help students of all abilities expand their knowledge of each module topic. <u>View the</u> full Volume of Reading titles for each grade.



Multimedia Learning Approach

Great Minds gives students varied access points to learning in each module. Lessons include ways for teachers to incorporate media and create digital learning experiences to engage students in exploring module concepts. For example, in Module 4 Lesson 2, students use the words from the beginning of "The Seven Continents Song" to practice fluency.

Knowledge Building for *Emerging Readers*

<u>Geodes®</u> are a collection of knowledge-building books (known as Readables) that support early and developing readers. They are stunningly illustrated and feature a diverse array of characters and stories. Geodes are designed to be paired with foundational reading programs that provide systematic and explicit phonics and phonemic awareness instruction. Each Geodes book was written with conviction that every book—even those for students who are still developing phonemic awareness—can provide students with an exciting opportunity to learn something new.



Assessing Knowledge *and Understanding*

Wit & Wisdom provides five major types of assessments.

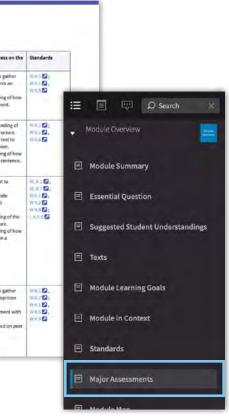
Assessment	Frequency	Туре	What Does It Assess?
Check for Understanding	1+ per lesson	Formative	Lesson-level learning goal(s)
Focusing Question Task	3-6 per module	Formative or summative	Module learning goals for knowledge, reading, writing, speaking, and/or language
New-Read Assessment	2–3 per module	Formative or summative	Transfer of reading and/or language module learning goals to a new text or a portion of text focused on a topic that has been introduced
Socratic Seminar	2-3 per module	Formative or summative	Module learning goals for knowledge, speaking, and language
End-of-Module Task	1 per module	Summative	Module learning goals for knowledge, reading, writing, speaking, and/or language

For more information about the structure and design of major assessments in Grade K Module 4, look for the **Major Assessments** section under the **Module Overview**.

Focusing Question Tasks Elements that Support Sizements which continent, Asia or Europe, has the most interesting things to do. FQT 1 • Use information in order to opinion. FQT 1 • Demonstrate undexta to form an opinion state to form an opinion state

Major Assessments

FQT 2	 Demonstrate understandin	
FQT 2 PDF	adjectives add detail to a s	
2. Part 1: Write a sentence about what	Use evidence from the text	
moment in the story the illustration	support an opinion. Use the illustrations to guid	
on pages 17-18 depicts. Part 2: Write an opinion paragraph	understanding and collect	
about a favorite character in Why	information. Demonstrate understandin	
Mosquitoes Buzz in People's Ecis. Part 3: In annili group, distinguish	opinion paragraph structur	
hadres of meaning among the verbs	opinion paragraph structur	
upbee, work, lumber, and scurry by	adjectives provide detail in	
acting them out. FQT 3	sentence.	
4. Part 1: Use understanding of the words and pictures in South America to respond to questions about the text. Part 2: Write an opinion paragraph about which continent, South America or Australia, has the most	 Use informational texts to p information and form an op about a topic. Support an opinion statem evidence from the text. Add details to writing base feedback. 	



Enhanced Supports for Multilingual Learners

The Multilingual Learner Resources are research-aligned supports to boost grades K-5 multilingual learners' experience with Wit & Wisdom and can be found within the collection for each grade in the Digital Teacher Edition. Each resource includes:

- Multilingual Learner Resource Module Map, which lists the lessons and their supports in module sequence
- Overview of module learning and alignment to WIDA (World-Class Instructional Design and Assessment) and ELP (English Language Proficiency) standards
- Lesson-specific supports for each literacy strand: reading, writing, language, and speaking and listening; existing supports are listed first, followed by new recommendations.

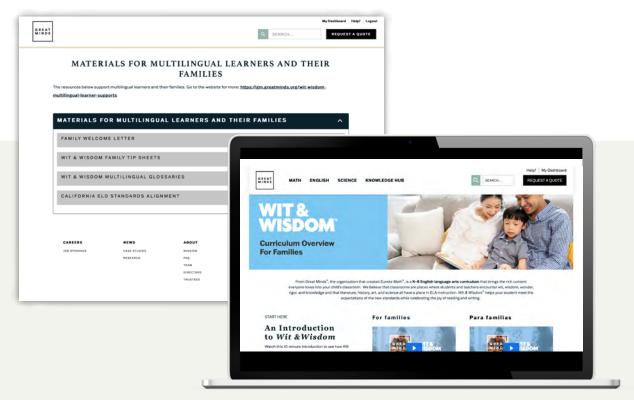
The Materials for Multilingual Learners and Their Families resource found on the teacher dashboard invites families and caregivers of multilingual students to participate in their learning. Supports include multilingual glossaries for each grade, Welcome Letters, and Family Tip Sheets in multiple languages.

Engaging Learners and Boosting Literacy

At Great Minds, we strongly believe that every child is capable of greatness, especially when they're given access to engaging, knowledge-building instructional materials. For a deeper dive into the learning design behind Wit & Wisdom, check out the free Teacher Resource Pack or get in touch with your Great Minds representative.

Professional Learning From Trusted Colleagues

For schools and districts adopting Wit & Wisdom, we offer professional learning opportunities crafted by our team of teacher-writers. We've developed two tracks of learning, one for teachers and one for leaders. Our Wit & Wisdom Fellows, a cohort of seasoned Wit & Wisdom educators, also provide guidance and share their expertise on different platforms, from blogs and social media to digital and in-person training. Through ongoing support, we will help you effectively implement the curriculum and grow in confidence as you learn to lead your Wit & Wisdom classroom.





Wit & Wisdom resources.



Please contact your Great Minds representative to access the digital